

Marilyn Miller

Teacher's Resource Book

Karen Elliott

Contents

Unit 1 The Surprise

Photocopiable 1 - Language

Photocopiable 2 - Value

Photocopiable 3 - Skills

Photocopiable 4 - Phonics

Unit 2 The Brown Mouse

Photocopiable 5 - Language

Photocopiable 6 - Value

Photocopiable 7 - Skills

Photocopiable 8 - Phonics

Review 1 - Autumn Fun

Photocopiables 9 and 10 - Autumn project

Unit 3 Where is Greenman?

Photocopiable 11 - Language

Photocopiable 12 - Value

Photocopiable 13 - Skills

Photocopiable 14 - Phonics

Unit 4 The Loud Wind

Photocopiable 15 - Language

Photocopiable 16 - Value

Photocopiable 17 - Skills

Photocopiable 18 - Phonics

Review 2 - Winter Fun

Photocopiables 19 and 20 - Winter project

Unit 5 A Great Game

Photocopiable 21 - Language

Photocopiable 22 - Value

Photocopiable 23 - Skills

Photocopiable 24 - Phonics

Unit 6 Rain Water

Photocopiable 25 - Language

Photocopiable 26 - Value

Photocopiable 27 - Skills

Photocopiable 28 - Phonics

Review 3 - Spring Fun

Photocopiables 29 and 30 - Spring project

Review 4 - Summer Fun

Photocopiables 31 and 32 - Summer project

Diploma

Photocopiable 33

Festival 1 - Halloween

Photocopiable 34 - Halloween project

Photocopiable 35 - Phonics

Festival 2 - Christmas

Photocopiable 36 - Christmas project

Photocopiable 37 - Phonics

Festival 3 - Easter

Photocopiable 38 - Easter project

Photocopiable 39 - Phonics

Festival 4 - Green Day

Photocopiable 40 - Green Day project

Photocopiable 41 - Phonics

Characters

Photocopiable 42 - Sam

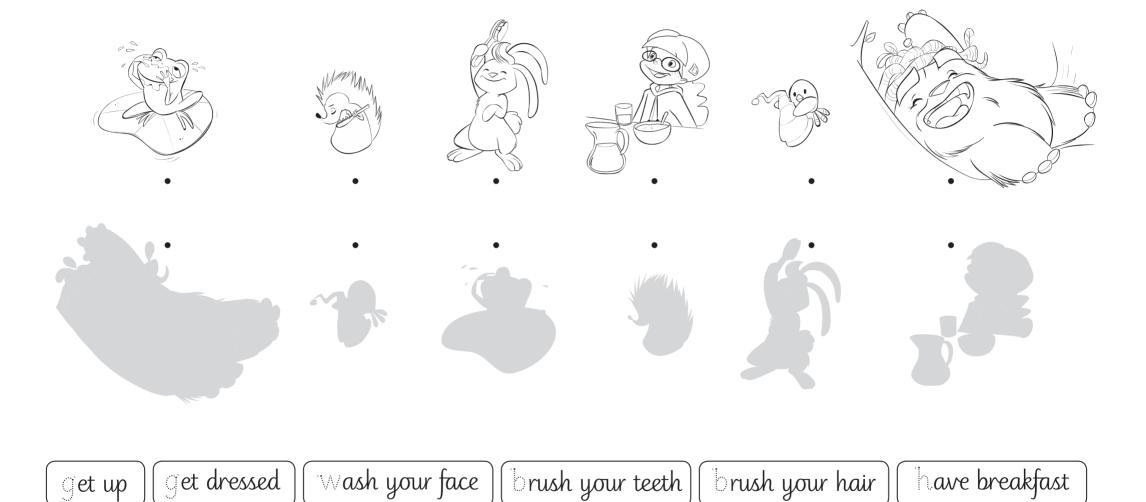
Photocopiable 43 - Greenman

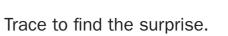
Photocopiable 44 - Nico

1 The Surprise








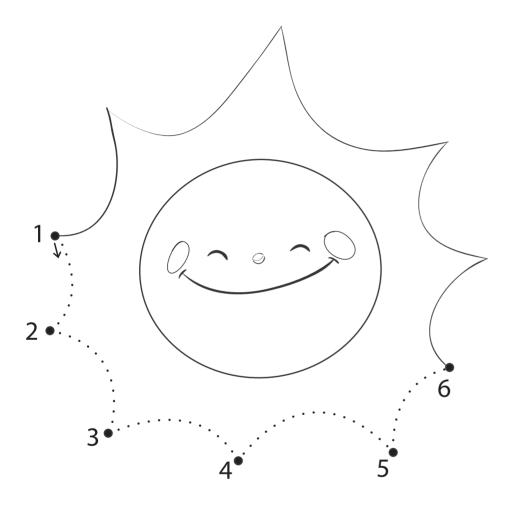


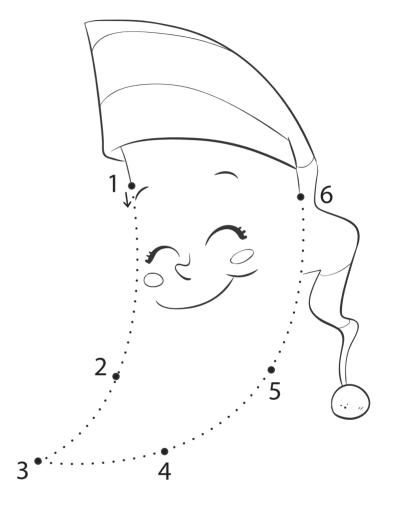










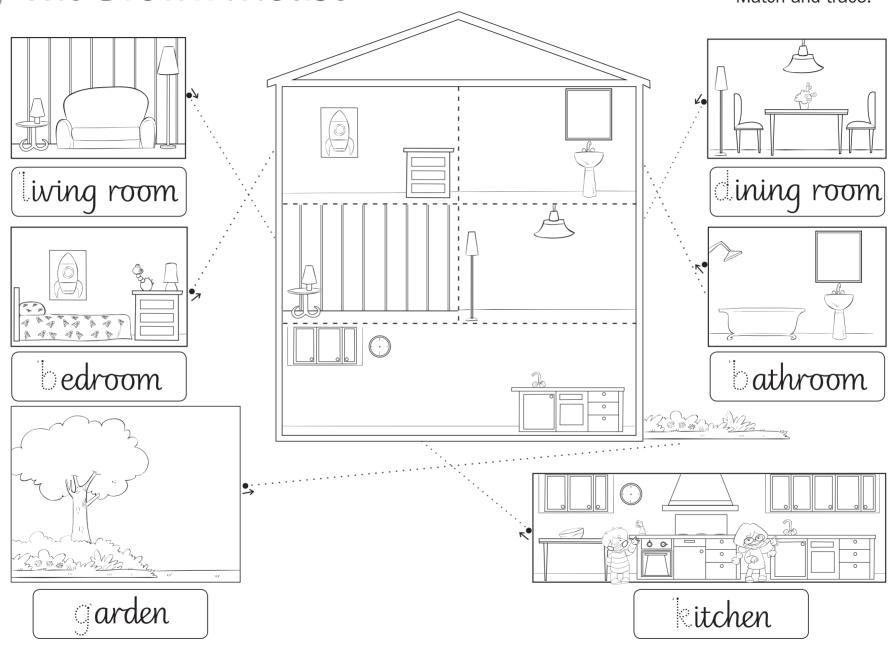






day	play	bee	tree









Find the 5 differences. Then colour Sam.

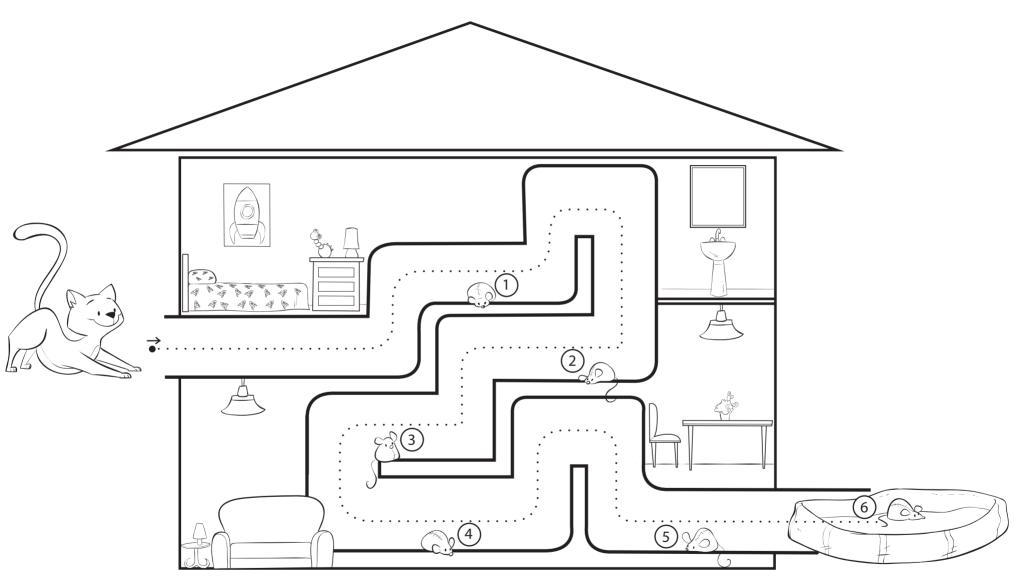









Help the cat find the six mice and colour.












Autumn project: Paint, cut and stick to make an autumn scene.







Autumn project: Paint, cut and stick to make an autumn scene.

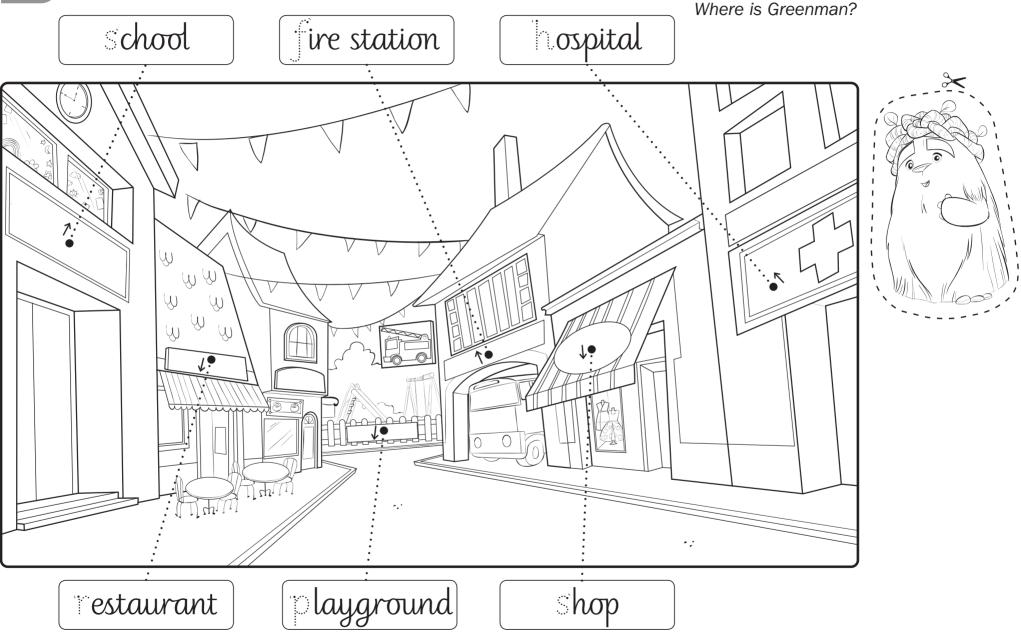


3 Where Is Greenman?






Colour and trace. Then cut and play Where is Greenman?









Find and circle 5 differences. Then colour Greenman.









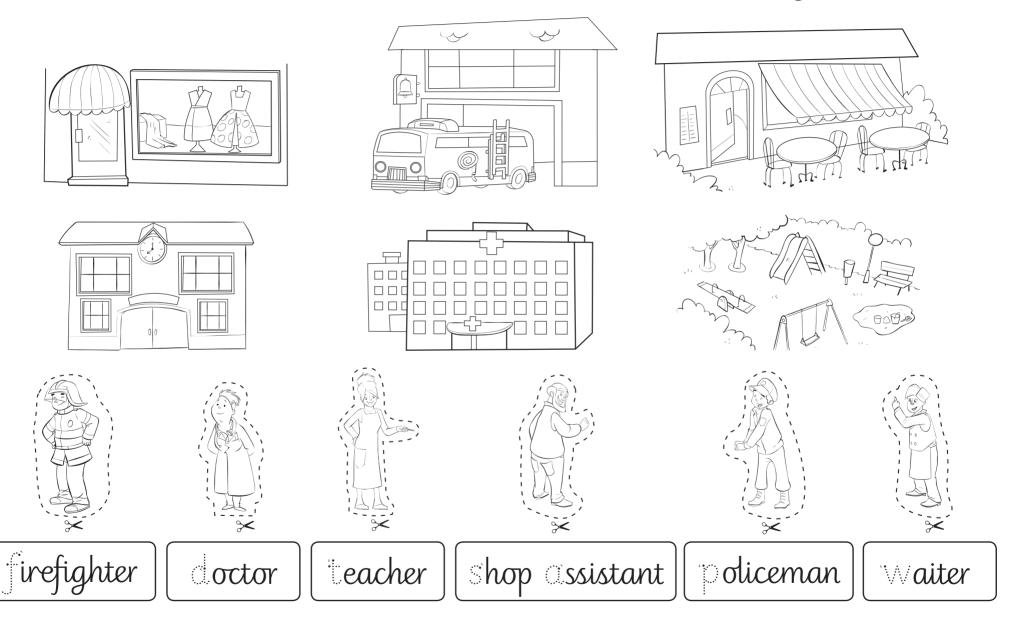


4 The Loud Wind






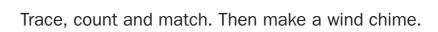
Colour and trace. Then cut and play the Can I have some...? game.



Look and circle.










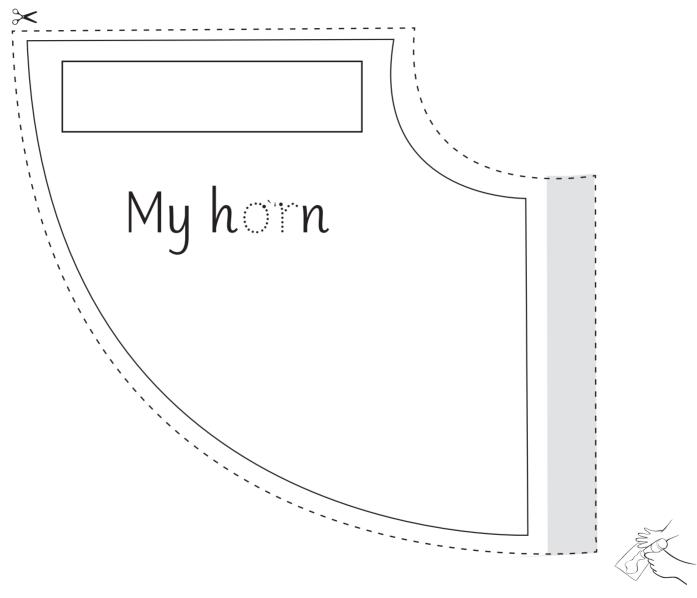














Winter project: Paint, cut and stick to make a winter scene.





Winter project: Paint, cut and stick to make a winter scene.



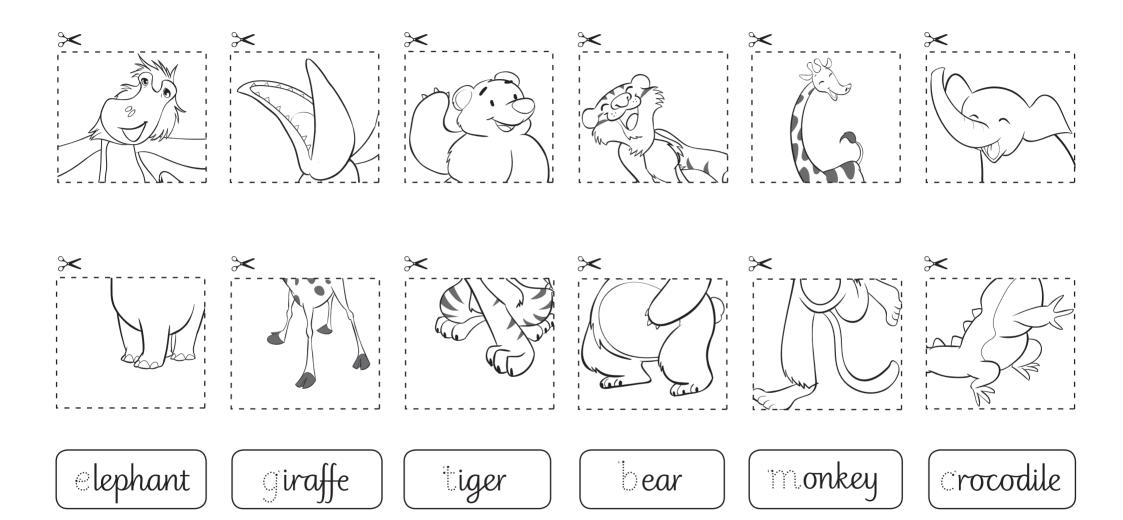


5 A Great Game

Match and trace. Then cut and play the Who are you? game.













Find and circle 5 differences. Then colour Sam.

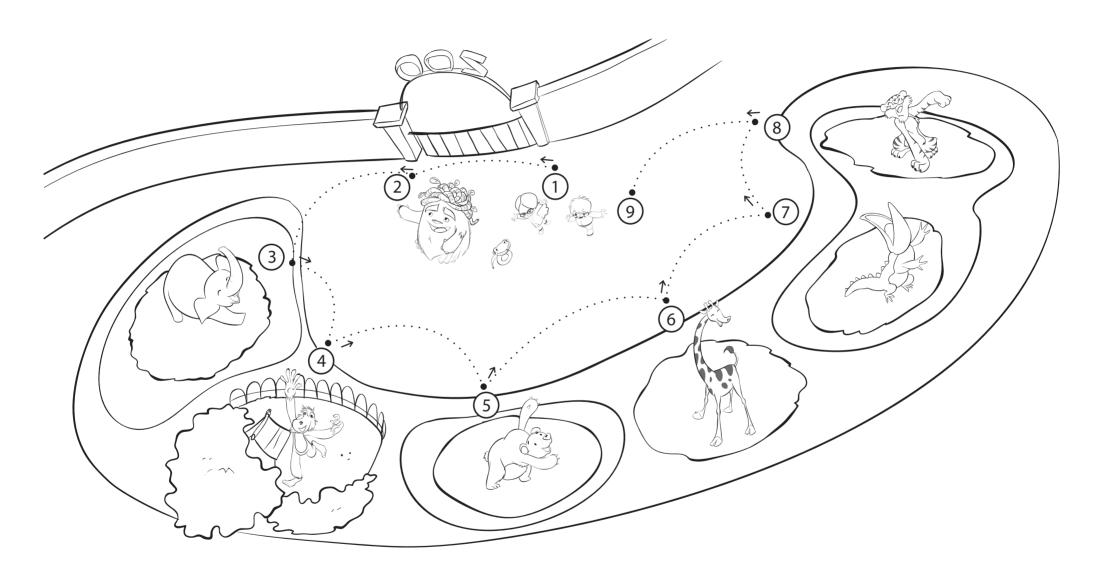






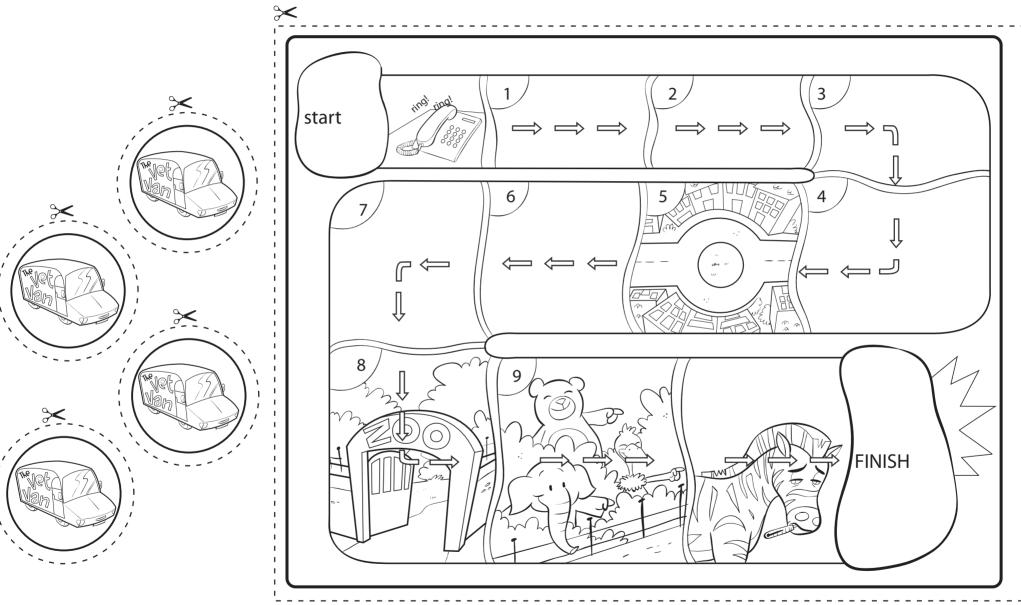


Join the numbers in order. Then colour.







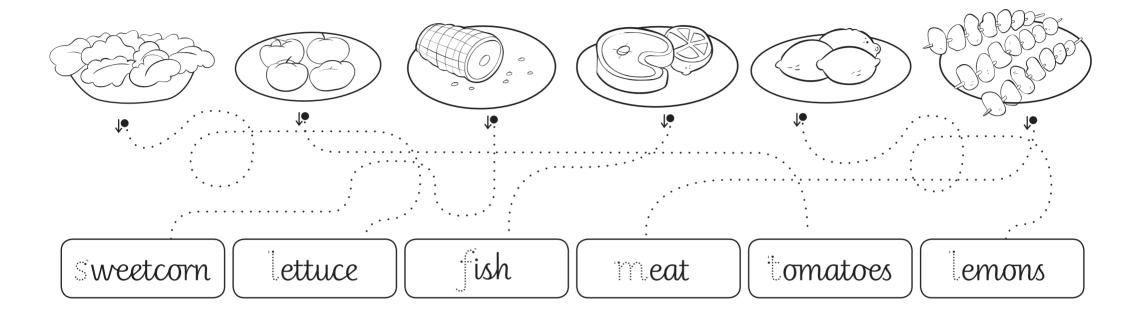


Rain Water

Follow and match. Then cut and play the I like / I don't like game.

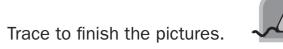


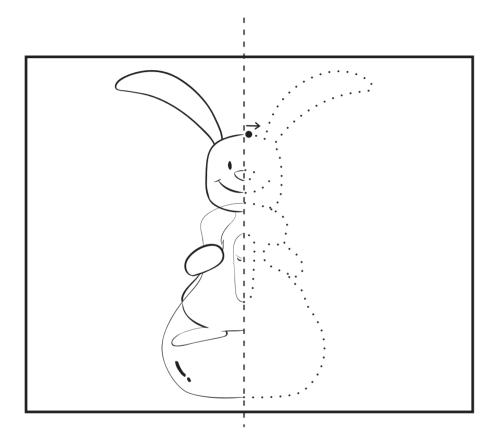


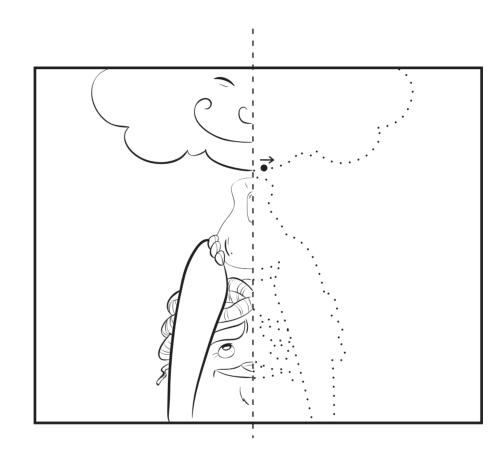
















Trace your hands and number your fingers 1 - 10. Then move your 'fingers' and count to 10.



1	2	3
4	5	6
7	8	9
	10	






<u>×</u>				1
thirsty	juice	thirsty	juice	
thirsty	juice	thirsty	juice	
thirsty	juice	thirsty	juice	




Spring project: Paint, cut, stick and make your butterfly fly.

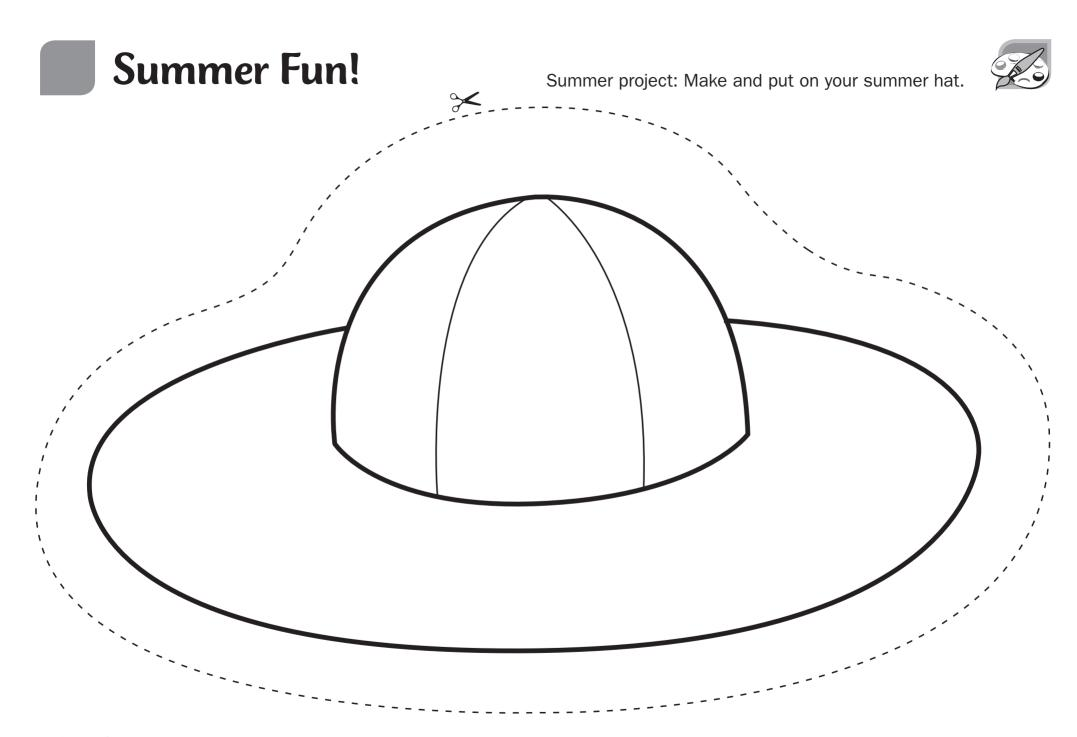






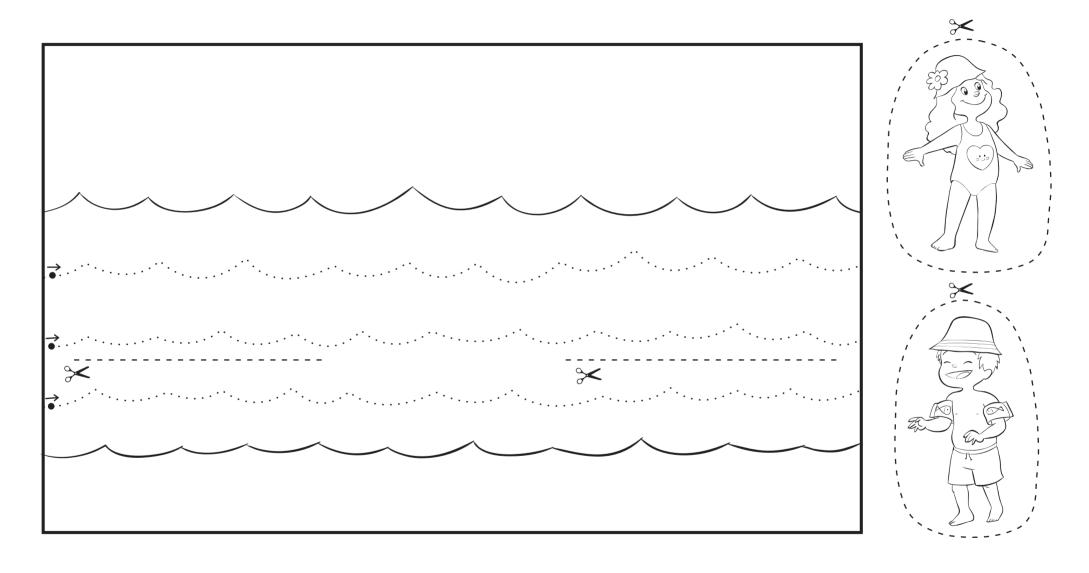
Spring project: Paint, cut and stick to make a hopping bunny.







Summer project: Trace, paint, cut and 'splash in the water'.



Congratulations!

蒙 绿

Name_____

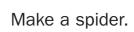








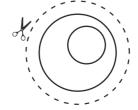

























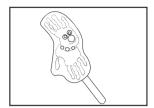
My pie

My bike

Christmas

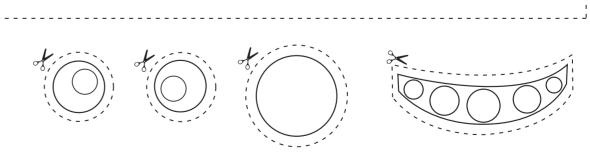









><

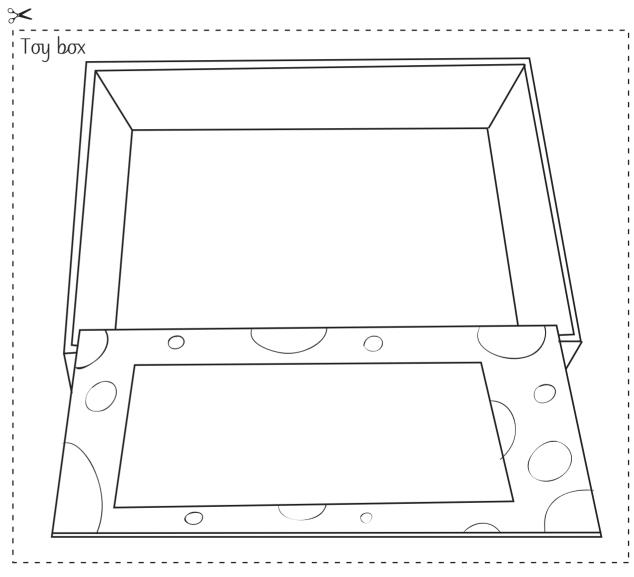




Colour and cut. Then play the *Toy box* game.







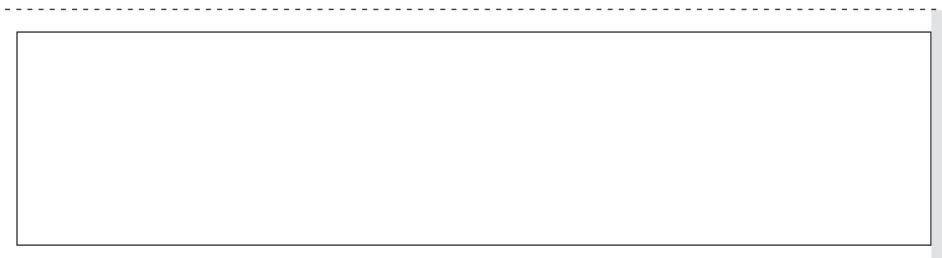


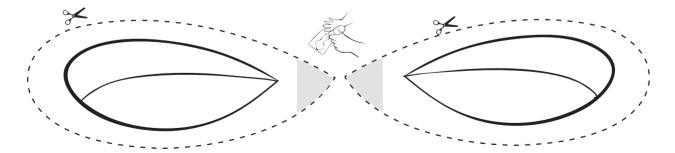








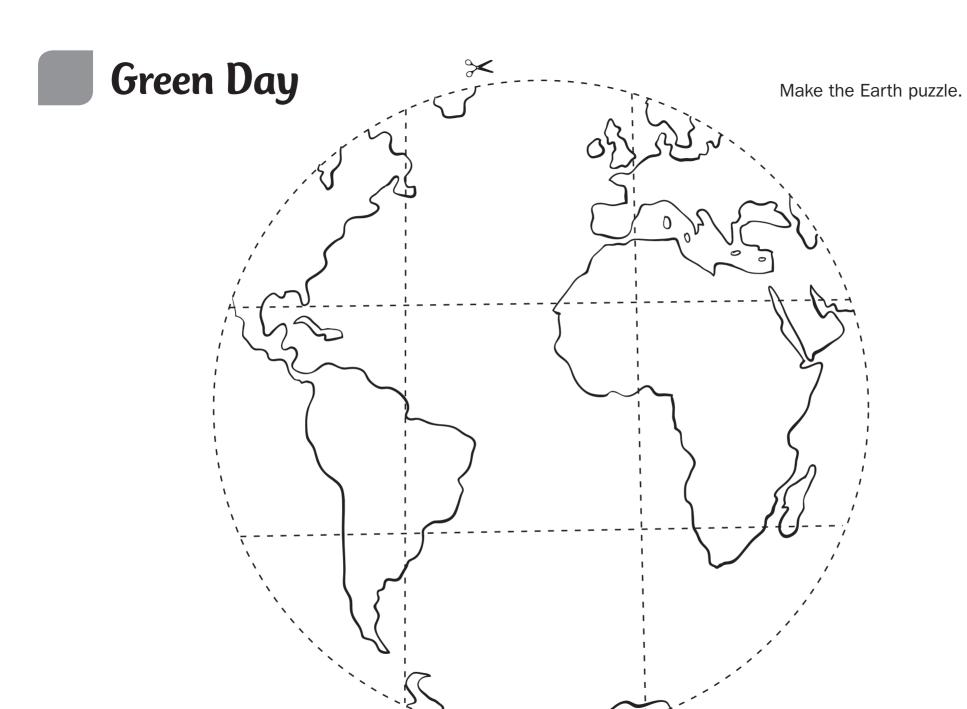


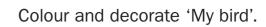







duck	queen	quick	quiet
duck	queen	quick	quiet
duck	queen	quick	quiet









My bird

Goodbye!



Goodbye!



Goodbye!



CAMBRIDGE UNIVERSITY PRESS

c/ Orense, 4 - 13°, 28020 Madrid, Spain

Cambridge University Press is part of the University of Cambridge.

It furthers the University's mission by disseminating knowledge in the pursuit of education, learning and research at the highest international levels of excellence.

www.cambridge.org
© Cambridge University Press 2015

This publication is in copyright. Subject to statutory exception and to the provisions of relevant collective licensing agreements, no reproduction of any part may take place without the written permission of Cambridge University Press.

First published 2015

Printed in Spain

Legal deposit: M-3627-2015

ISBN	978-84-9036-838-1	Teacher's Resource Book B
ISBN	978-84-9036-834-3	Pupil's Book B (with Stickers and Pop-outs)
ISBN	978-84-9036-835-0	Big Book B
ISBN	978-84-9036-836-7	Teacher's Book B
ISBN	978-84-9036-837-4	Guía Didáctica B
ISBN	978-84-9036-840-4	Flashcards B
ISBN	978-84-9036-839-8	Phonics Flashcards B
ISBN	978-84-9036-841-1	Wordcards B
ISBN	978-84-9036-842-8	Class Audio CDs B
ISBN	978-84-9036-843-5	Digital Forest B
ISBN	978-84-9036-845-9	Routine Board
ISBN	978-84-9036-000-2	Reward Stickers
ISBN	978-84-9036-001-9	Reward Stamp
ISBN	978-84-9036-846-6	Teacher's Bag
ISBN	978-84-9036-844-2	Puppet

Cambridge University Press has no responsibility for the persistence or accuracy of URLs for external or third-party Internet websites referred to in this publication, and does not guarantee that any content on such websites is, or will remain, accurate or appropriate.

Thanks and Acknowledgements

Author's thanks

Marilyn Miller would like to thank everyone at Cambridge University Press. In particular, to Jeannine Bogaard and Julieta Hernández for providing me with the opportunity to write, and to Mercedes Lopez de Bergara for her continued support.

Karen Elliott would like to thank everyone at Cambridge University Press and in particular Mercedes López de Bergara for her enthusiasm and dedication to the phonics section of the project; Mary Ockenden at the American School Bilbao, Aitziber Gutiérrez and Piluca Baselga at the Colegio Infantil Haurbaki for their help and suggestions on phonics at various stages of the project.

A special thank you goes to Juan González Cué, our Production Project Manager.

The authors and publishers are grateful to the following illustrators:

Gema García Ingelmo: cover illustration and characters concept Antonio Cuesta Cornejo: illustration

The publishers are grateful to the following contributors:

Teresa del Arco: layout and design

Chefer: cover design





GREENMAN & THE MAGIC FOREST STARTER GREENMAN & THE MAGIC FOREST A

► GREENMAN & THE MAGIC FOREST B



